



QUALITY ASSURANCE

QUANTITATIVE METHODS

OF

Our Latest Surveys: what YOU told us about the service we provide

Audit of how we perform



FROM APRIL 2022 TO MARCH 2023



QUALITY ASSURANCE QUANTITATIVE METHODS

We at Kindcare, aim to provide and sustain a service to a standard of excellence which embraces equality, diversity and human rights in every aspect of the care, treatment and support provided by focusing on a person – centered wellbeing.

Therefore, the manager undertakes audit of the service periodically. To ensure that the audit is comprehensive, using Quantitative methods.

The method enables people to gain better understanding of the service and its performance. The quantitative method a visual presentation of the service performance and according to the phrase 'a picture is worth a thousand words' it may convey the essence of the audit more effectively than a long report.

As you are aware, we periodically ask you to complete our surveys and tell us what you think about the service we provide.

This leaflet contains the results of the latest surveys. They include:

- a) Surveys completed by you, the residents,
- b) Surveys completed by your families and friends,
- c) Surveys completed by the staff,
- d) Quality monitoring of your records,
- e) Information on how long it takes for staff to respond to your calls for assistance and / or emergency,
- f) Analysis of staffing levels, if there are enough staff on shift,
- g) 'Safety thermometer, providing information on how many complaints, safeguarding cases, medicines 'near misses', accidents and incidents we have had in the last year.

The annual audit of quality assurance is an effort to ensure transparency in what we do and how we do it. It is also made available to all our residents and our website.

We welcome any suggestions, issues, or concerns you may have. The Manager's door is always open.

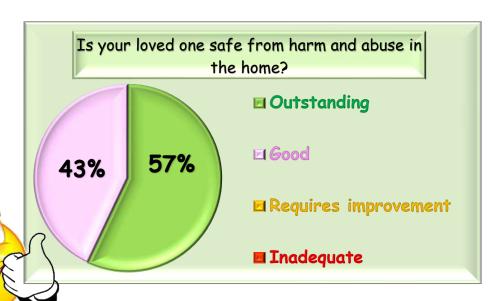


FAMILIES AND FRIENDS SURVEY ANALYSIS

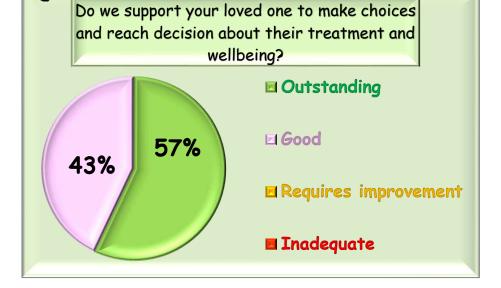
The data for these surveys was collated in October 2022

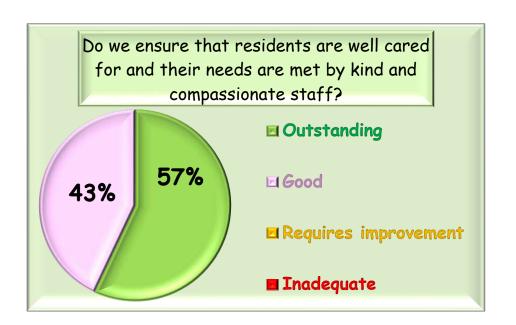
Number of questionnaires given: 18
Number of questionnaires returned completed: 7

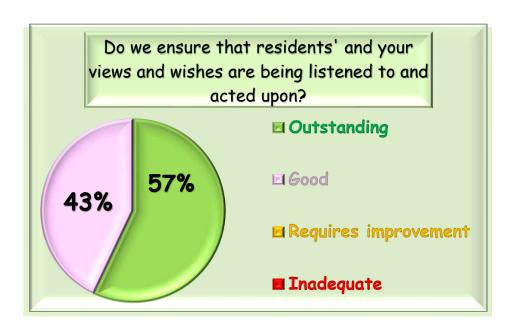
100% - represents 7 families and friends
71% - represents 5 families and friends
57% - represents 4 families and friends
43% - represents 3 families and friends
29% - represents 2 families and friends

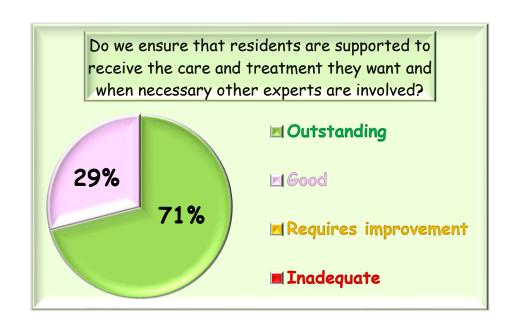


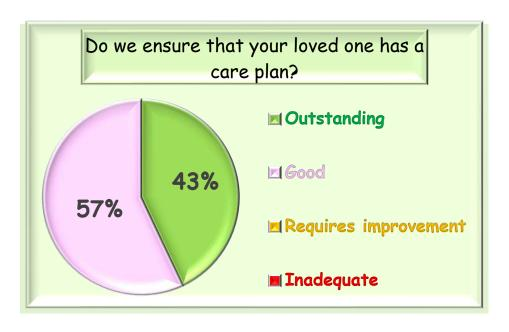




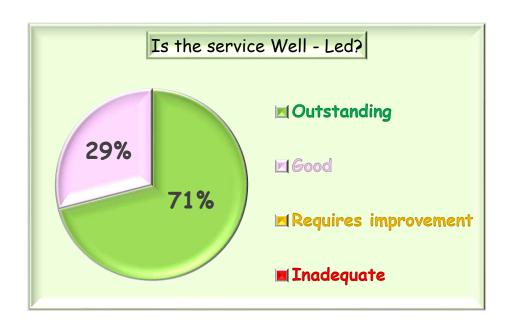


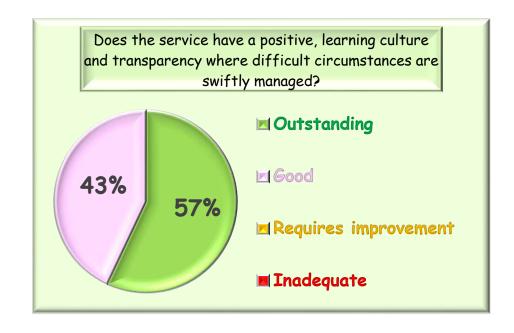






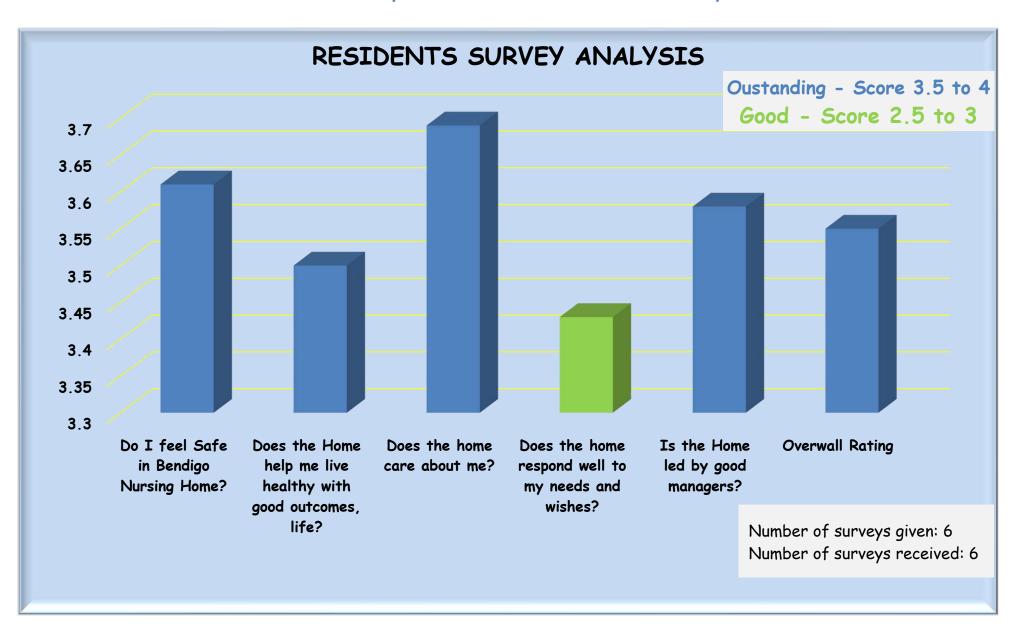






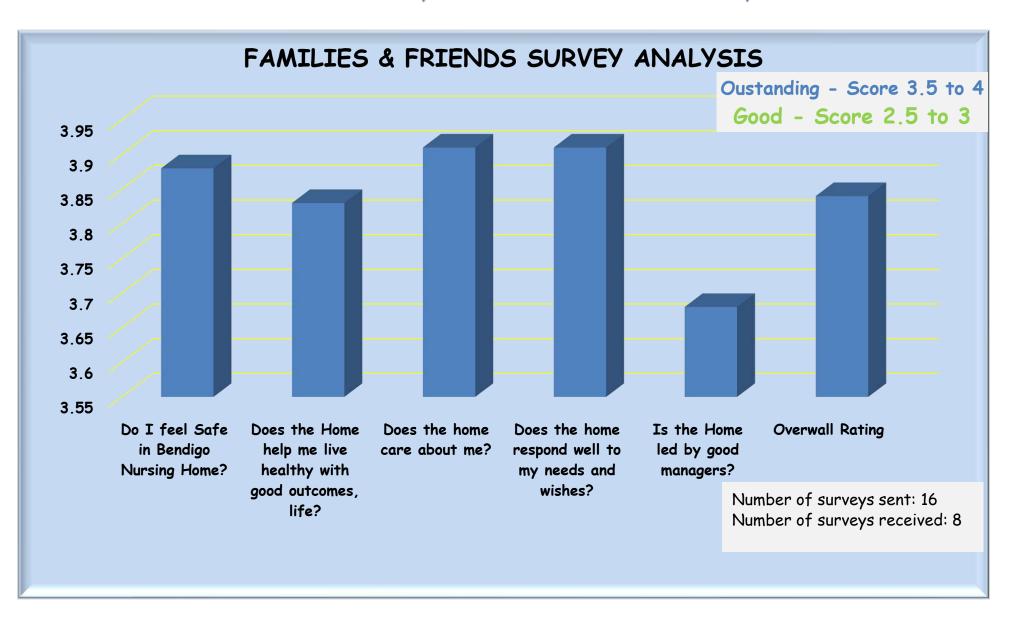
SERVICE USERS SURVEY ANALYSIS

The data for these surveys was collated in March and April 2023



FAMILIES AND FRIENDS SURVEY ANALYSIS

The data for these surveys was collated in March and April 2023



ADDITIONAL COMMENTS MADE BY FAMILY, FRIENDS AND RESIDENTS

- My dad is very happy at Bendigo. He is cared for and looked after excellently. He looks well, gained weight, and looks better than he has done for a long time. Thank you all for your hard work and caring.
- I am happy with the overall management philosophy of care and trust staff respond accordingly. I have no reason to suggest they don't! The warm welcome to visitors is always appreciated. Thank you.
- Thank you for looking after my sister.
- RQ is very informative of my grandfather when I arrive. BN is very friendly and helpful. RK goes above and beyond in her care and kindness to my grandfather, I have witnessed this, and he has told me. SA and AX have also been lovely to interact with. The home is very clean, someone is always cleaning somewhere when I visit. Also, PG has been very hands on at grandad settled in his room with his TV and pictures being put up.
- Thank you for all your hard work especially through this difficult time. Please note that is difficult to complete the survey when I only visit once a week, but I have a good sense that the care and support of residents is excellent and much appreciated.
- I am generally very happy with the care given to (name). I understand he is not always easy to please and feel he is dealt in a kind and understanding way.
- Excellent care and kindness shown by all members of staff to mum (name) throughout the years. Thank you.
- My father was in a temporary nursing home elsewhere and we were concerned when he was being transferred to Bendigo that his needs may not be met so well. We had no need to worry. Dad has settled in well, is happy and his needs are fully met. Staff are professional, caring, and friendly. The communication lines with us are excellent. We are so happy dad is at Bendigo. Excellent Home.

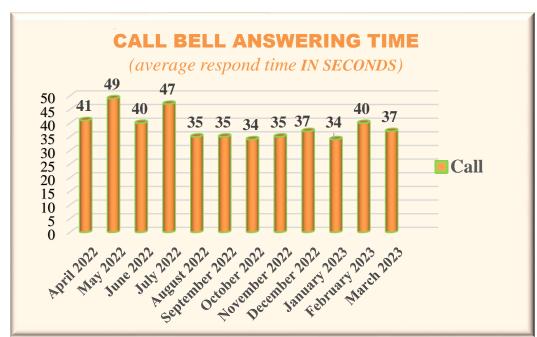
THANK YOU CARDS

- To everyone at Bendigo, thank you all for caring for our dad (name)
- Thank you so much for all your caring and support to all residents.
- To RQ Thank you so much for all the care and attention for our grandad (name)
- To SA Thank you so much for being so patient and kind and for taking such good care for our grandad (name).
- Thank you for taking such a loving care of my brother (name). You did all possible to keep him comfortable. I admire you all immensely for what you do helping others.
- Thank you all for the kindness, love and support you gave to Dad while he was with you. I am extremely grateful to you all for your love and hard work.
- Thank you for looking after (name) with the care you have taken of him over the last nine months. As you know, he stifled his eagerness to go home with patience and tolerance from constant support of his needs. I believe, helped him to accept with humility the path he was ultimately meant to follow. My older brother and I are very glad (name) found respite with you.

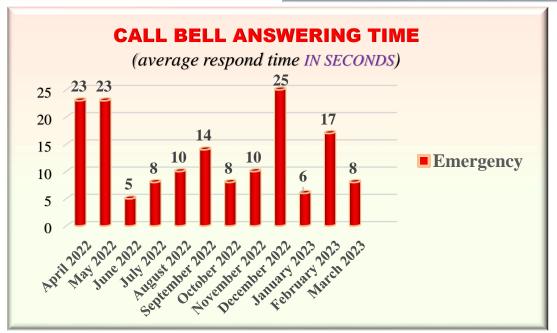
CALL BELL SYSTEM AVERAGE RESPONSE TIME

(based on reports generated from our call bell system)







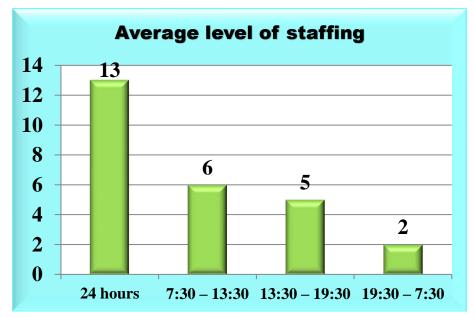


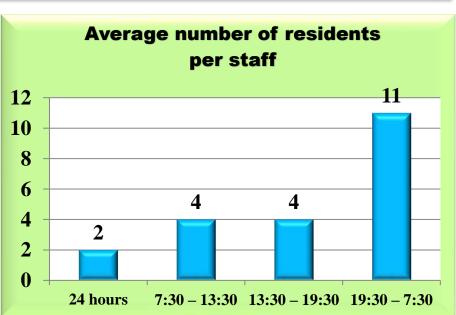


AUDIT AND MONITORING OF SAFE AND APPROPRIATE STAFFING LEVELS



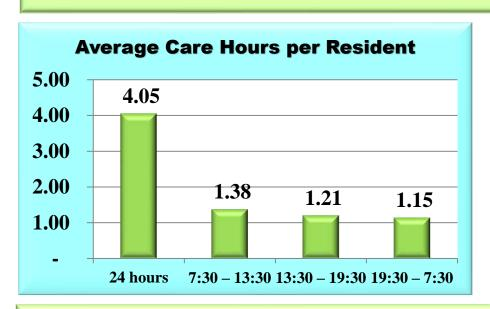
RATIO OF STAFF	Table 1				
TIME PERIOD	NUMBER OF RESIDENTS	NUMBER OF STAFF		STAFF	RESIDENTS
7:30 – 13:30	22	6		1	4
13:30 – 19:30	22	5	RATIO OF	1	4
19:30 – 7:30	22	2		1	11
AVERAGE IN 24 hours	22	13		1	2

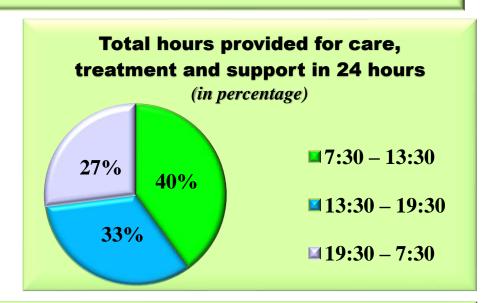




STAFFING LE	Table 2					
AVERAGE NUMBER OF RESIDENTS	TIME PERIOD	STAFF TO RESIDENTS RATIO	NUMBER OF QUALIFIED NURSES	NUMBER OF HCAs	TOTAL CARE HOURS	TIME PROVIDED FOR CARE (per resident)
22	7:30 – 13:30	1:4	1	5	36	1 hour and 38 minutes
22	13:30 - 19:30	1:4	1	4	30	1 hour and 21 minutes
22	19:30 - 7:30	1:11	1	1	24	1 hour and 15 minutes
22	24 hours	1:2	3	10	90	4 hours and 5 minutes

This provides a total of 90 available care hours with an average of 4 hours actual care, treatment and support provided per resident over 24 hour period, with 27% registered nurses and 73% Healthcare Assistants over the 24 hour period.





DEPENDENCY LEVELS OF RESIDENTS AT BENDING NURSING HOME

The staffing levels at Bendigo Nursing Home are based on the level of dependency of the residents. The residents' dependency level is periodically monitored by the manager. Residents' level of dependency may change on a daily basis or when there are new admissions, and hence, the staffing levels are kept higher than required, on continual basis to ensure that sufficient and suitable number of staff are available at all times to meet the residents' needs.

ANALYSIS OF STAFFING LEVELS USING INDIVIDUAL					Z	ANALYSIS OF STAFFING LEVELS USING RATIO APPROACH (Table 2)			
LEVEL OF DEPENDENCY			SISO	AVERAGE NUMBER OF RESIDENTS	TIME PERIOD	TOTAL CARE HOURS	TIME PROVIDED FOR CARE (per resident)		
	EVEL OF ENDENCY	NUMBER OF RESIDENTS	HOURS REQUIRED PER RESIDENT	SUB - TOTAL	PAF	22	7:30 – 13:30	36	1 hour and 38 minutes
1	LOW	0	X 2	0	Ξ	22	13:30 - 19:30	30	1 hour and 21 minutes
2	MEDIUM	13	Х 3	39	0	22	19:30 - 7:30	24	1 hour and 15 minutes
3	HIGH	9	X 4	36	ပ	22	24 hours	90	4 hours and 5 minutes
TOTAL HOURS REQUIRED (in 24 hours)		<	TOTAL HOURS ACTUALLY PROVIDED (in 24 hours)			4 HOURS 5 MINUTES CARE, TREATMENT AND SUPPORT PROVIDED PER RESIDENT ON AVERAGE IN 24 HOURS			

IS GREATER THAN IS REQUIRED WITH 15 HOURS IN 24 HOURS PERIOD

Description of Dependency Levels:

Low Dependency: Typically, a person in this care group:

- 1. Is continent, but may have the occasional 'accident'
- 2. Can usually manage in the toilet, but may need supervision
- 3. Can feed him/herself
- 4. May need supervision or assistance with washing
- 5. May need supervision or assistance with dressing
- 6. Walks without assistance, but probably uses a stick/zimmer/ tripod
- 7. Can manage own affairs with little assistance
- 8. Can make needs known

Hours required per resident per day for care, treatment and support = 2.0 hours **Medium dependency:** Typically, a person in this care group:

- 1. Is occasionally incontinent
- 2. Requires assistance in the toilet
- 3. Can feed him/herself, but may need minimal help
- 4. Needs supervision or assistance with washing
- 5. Needs help with dressing
- 6. Needs to use a walking aid or be assisted, may use a wheelchair
- 7. Requires assistance with financial affairs
- 8. Has difficulty making needs known

Hours required per resident per day for care, treatment and support = 3.0 hours **High Dependency:** Typically, a person in this care group:

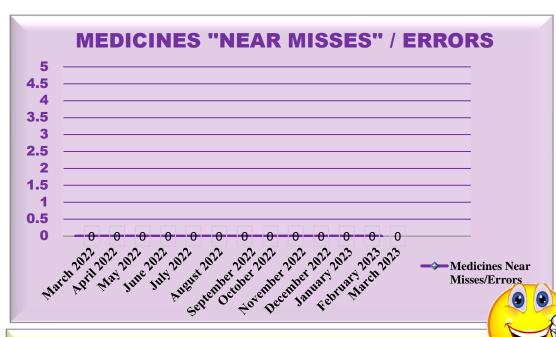
- 1. Is sometimes doubly incontinent
- 2. Requires assistance in the toilet, uses a commode or requires incontinence care
- 3. Requires assistance or has to be fed
- 4. Requires washing
- 5. Requires dressing
- 6. Completely dependent for all their daily needs and requires to be hoisted
- 7. Cannot manage own affairs.
- 8. Cannot make needs known
- 9. May have complex medical condition

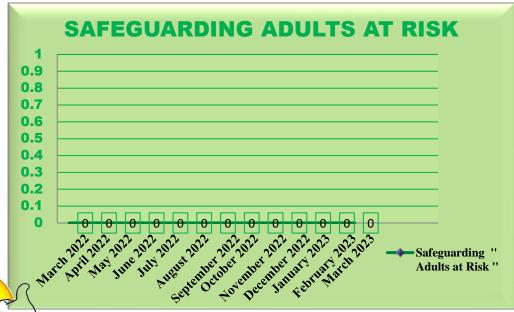
Hours required per resident per day for care, treatment and support = 4.0 hours

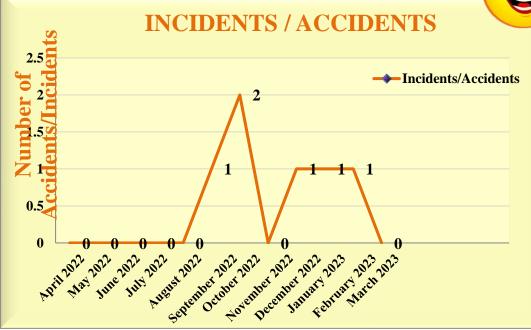
References:

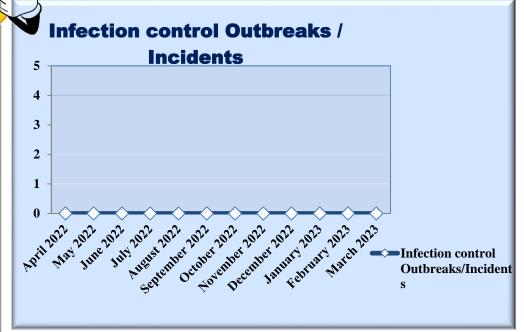
- ♣ The Regulation and Quality Improvement Authority Staffing guidance for Nursing Homes
- **Dependency levels of residents:** The required care hours per residents per day have been calculated using the Rhys Hearn dependency tool

SAFETY THERMOMETER









The staff and management at the home takes people's safety very seriously.

Prevention is a key and detailed risk assessments are undertaken on admission. However, sometimes more time is needed to assess all the risks fully and holistically, to include peoples' physical, mental and emotional condition.

Incidents / accidents occurred are looked at, reasons analysed and measures to prevent them, discussed with the residents and / or their representatives, are put in place.

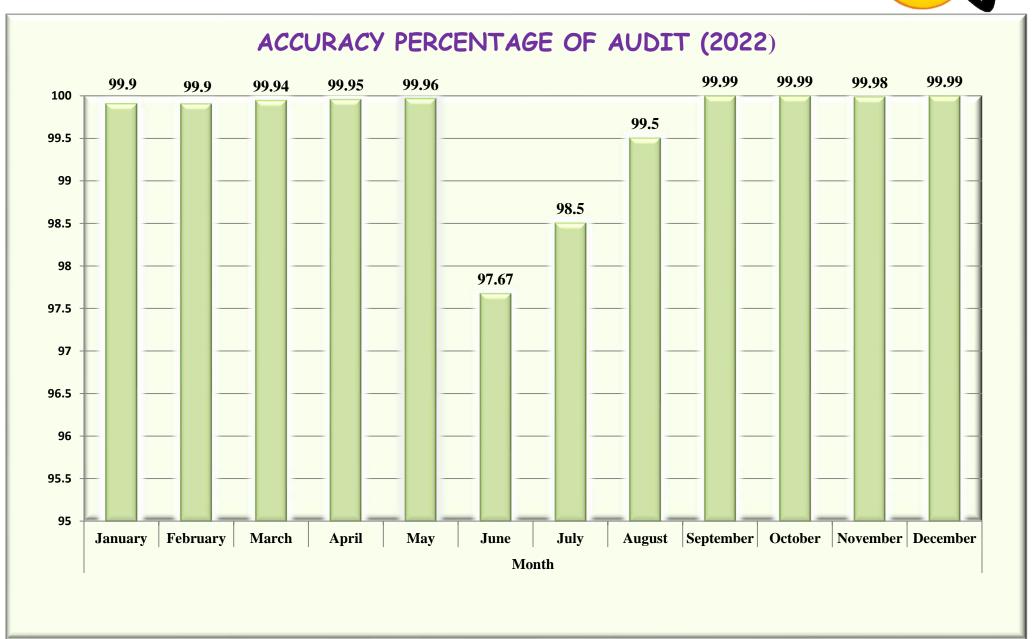
Some of the preventative measures include use of sensor pads, infrared movement systems; etc. Engaging people in meaningful activities, providing mental and physical stimulation appears to be the most effective way of prevention.

Every effort is made to enable people to understand various risks related to their daily living by providing sufficient and appropriate information in a way they can understand.

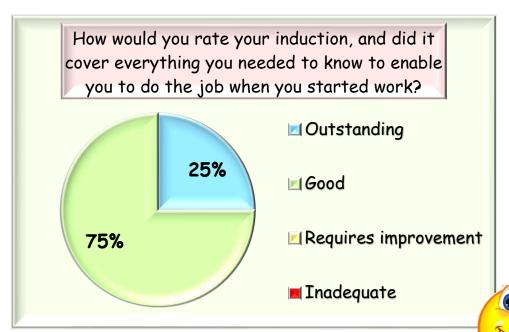
Any issues and concerns to people's safety is reflected in individual risk assessments and care plans. Staff and management welcome and encourage people's suggestions and their continual involvement.

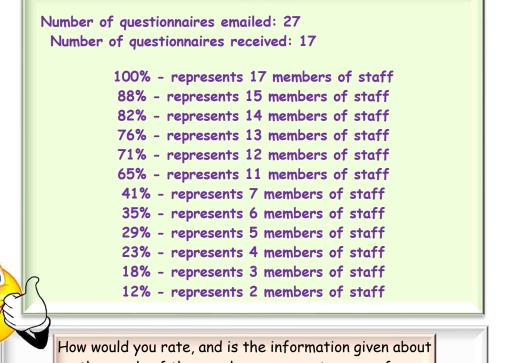
AUDIT OF RESIDENTS RECORDS

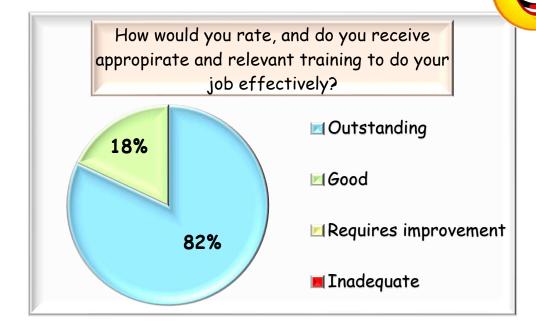


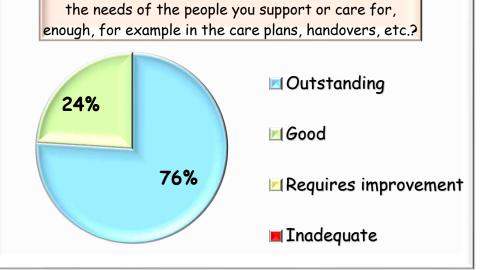


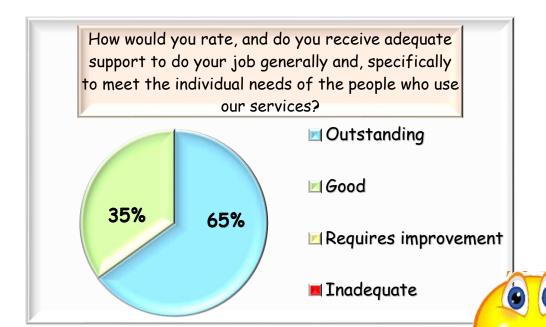
EMPLOYEES' SURVEY for 2023

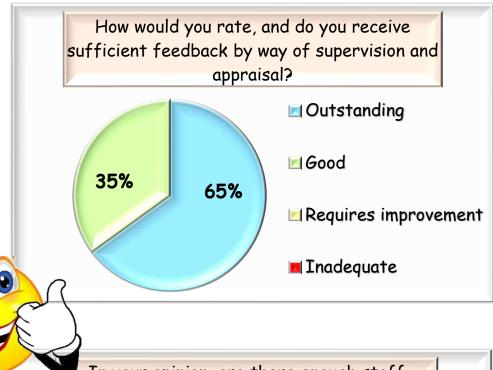


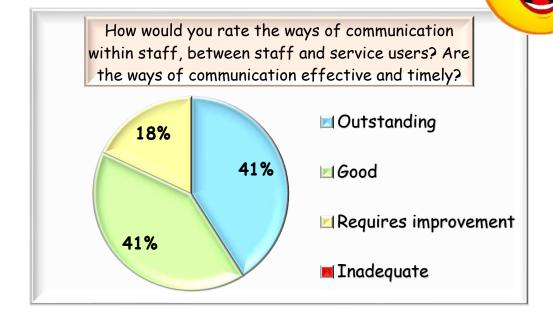


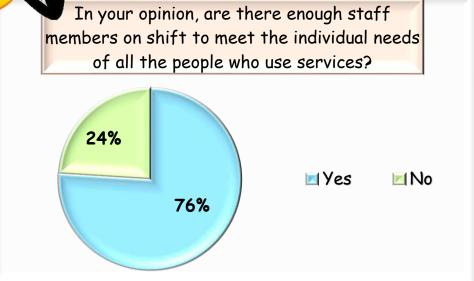


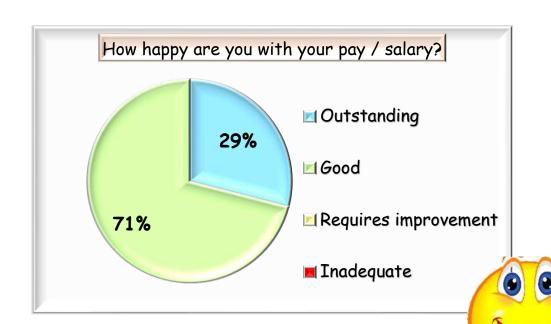


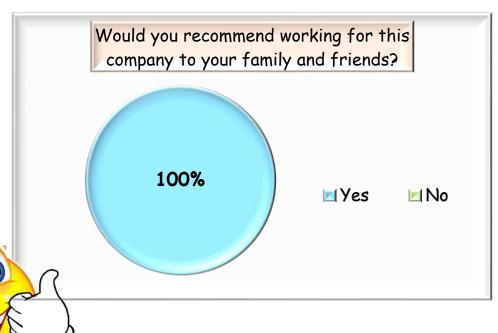


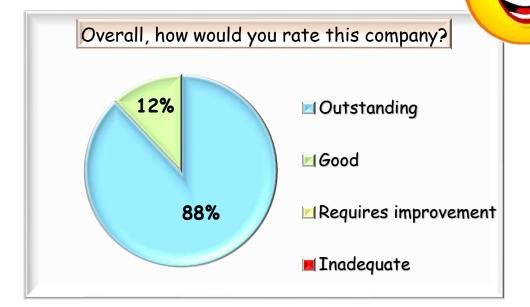


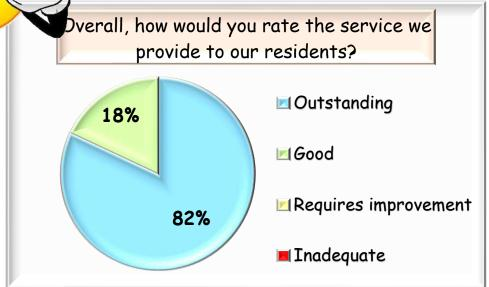


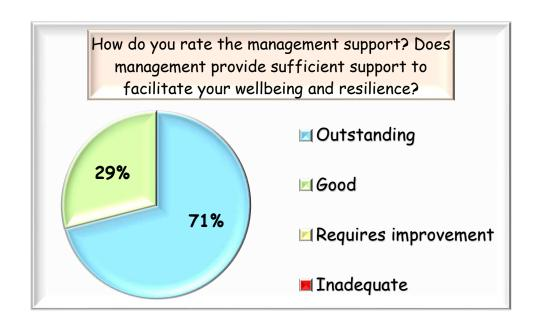


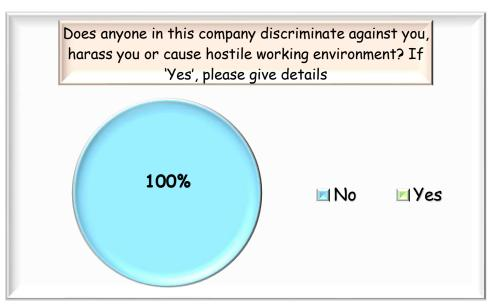


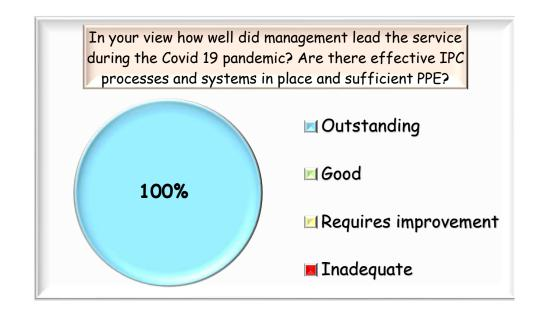












What would you change to improve the quality of service provided to our residents?

- ✓ Based on the individual needs of the residents, I think during the morning hours tea-time shift needs a
 little more time, so that there is a good time gap between the lunch and the teatime for the top floor
 residents.
- ✓ I am glad that we are providing holistic and quality care to all our residents however I would prefer staff to have more interaction with residents and among themselves to have a friendly atmosphere.
- ✓ We are giving the best quality care to our residents however there is lack of communication between staff and residents. Staff should be more interactive with the residents and do more daily activities for them.
- √ Focus on continued quality improvement and a culture that gives staff time to listen to residents and meet their needs with compassion.
- √ I would prefer to spend more time with residents to keep them mentally stimulated and happy.

What do you like about working for this organisation?

- ✓ Good working atmosphere and well organised working place.
- ✓ I have good support from the management, so I am always trying to do my best.
- ✓ Also, I like the working atmosphere and colleagues in our workplace. The flexible time of work also makes this a dream job.
- ✓ What I like more in our Organisation are the friendly working atmosphere and flexible working time.
- ✓ Also, an all-time approachable management team are an advantage too.
- ✓ Breaks also get paid, receiving good training sessions, Better working environment
- ✓ I like the thing that this organization provides a good working environment for all the staff.
- √ The management is very supportive to our needs.
- \checkmark I like having my abilities recognised and the feeling of being both trusted and valued
- ✓ Good teamwork from all the staff and a supporting management
- ✓ I like working for the organisation as I feel we are all well supported with our job role. The organisation also shows appreciation to the staff for working hard and carrying out their responsibilities.
- √ The manager listens to our ideas and been very supportive.